Plaque/Memorial Request Form

Privacy Notice: Council deals with personal information in accordance with law, including the Information Privacy Act 2009.



This form is to be completed when a customer wishes to purchase a memorial to be erected or placed to mark the site where human remains have been buried or placed, or to commemorate a deceased person within one of Rockhampton's cemetery locations.

P: 07 4936 8374 | E: MemorialGardens@rrc.qld.gov.au | W: www.rrc.qld.gov.au | PO Box 1860 Rockhampton QLD 4700 | ABN: 59 923 523 766

Name of person/s interred in grave/site: Cemetery:						
Cemetery:						
□ South Rockhampton □ Other (please specify): Section: Row: Grave/site number:						
Discourse the set fields blank from one consequent the set of the						
Please leave these fields blank if you are unsure of the details.						
Plaque Inscription Pacerd here the wording you would like to appear on the plague (places attach consents decument if more energic required):						
Record here the wording you would like to appear on the plaque (please attach separate document if more space is required):						
Product Details (Samples are available for viewing at Rockhampton Memorial Gardens Office)						
Plaque Features						
Size: Standard single plaque Standard large plaque Other (please specify): (150mmx130mm) (380mmx220mm)						
Colour: ☐ Brown ☐ Light brown ☐ Black ☐ Green ☐ Trac blue ☐ Turquoise ☐ Violet						
□ Navy blue □ Teal □ Burgundy □ Fuschia □ Red						
Standard border: ☐ Yes ☐ No If no, please provide border number:						
Emblem: ☐ Yes ☐ No If yes, please provide emblem number:	_					
Perpetual bronze \Box Yes \Box No If yes, please provide design number:						
OFFICE USE ONLY Holder of Burial Rights Proof of ID Sighted by: Date: Signature:						

ONLY

Photo Features		
Size: ☐ Standard ceramic oval ☐ Standard plana ceramic oval ☐ photo size photo size (50mmx70mm) (55mmx75mm)	eramic oval Other (please specify):	
Position: ☐ Left ☐ Right ☐ Other (please specify):		
Change background of photo:	nd:	□ No
Vases for Ashes Walls		
Type: ☐ Small bronze vase ☐ Bronze flower vase s	ingle stem	
Position: ☐ Left ☐ Right ☐ Other (please specify):		
Other Memorial Features		
Marker: ☐ Single concrete marker ☐ Double concre	te marker	
\square Single granite marker \square Double granite	marker	
Colour:		
Memorial block: ☐ Olive and Citron Groves ☐ Babie	es	
Applicant Details		
rights?	Holder of Burial Rights Details section below) Applicant Details section and the Holder of Burial Rights D	etails section below)
Full name:		
First	Middle	Last
Relationship to deceased person:		
Postal address:		
Preferred contact number:	Email:	
Holder of Burial Rights Details (original holder of b	burial rights, if known)	
Is the holder of burial rights deceased? $\ \square$ Yes $\ \square$ No		
If yes, when and where was the holder of Burial Rights into	erred?	
Full name:		
First	Middle	Last
Relationship to deceased person:		
Please leave the 'Postal address', 'Preferred contact number' and 'Email	ifields below blank if the holder of Burial Rights is decease	ed.
Postal address:		
Preferred contact number:	Email:	

Proof of ID						
ID type:	O type: ID number: Expiry date:					
Declaration						
☐ I agree to the requirements stipulated in	the Cemetery Memorial Guide Fact Shee	<u>.</u>				
\square I declare that I am the holder of burial rig	ghts for the site recorded on this form; or					
$\hfill\Box$ I declare that I am the next of kin of the	holder of burial rights for the site recorded	on this form.				
If not the holder of burial rights:						
·						
☐ I declare that I have obtained and provide memorial.	led permission from all living relatives of th	e holder of burial rights to install this				
Name:	Signature:	Date:				
☐ I declare that I have obtained and provided permission from the holder of burial rights to install this memorial; or ☐ I declare that I have obtained and provided permission from all living relatives of the holder of burial rights to install this memorial.						
Please remember to provide the following s	supporting documentation when submitting	this form:				
If you are the holder of burial rights:						
☐ Proof of ID of the holder of burial rights/	person acting on behalf of the holder of bu	rial rights.				
☐ Clear photo of the deceased person – a	s a .JPEG file (if requesting a photo to be include	d on the memorial).				
, ,		ve).				
• •						
·	•					
•	ll living relatives of the holder of burial righ	ts to install this memorial (if the holder of				
☐ Clear photo of the deceased person – a	s a .JPEG file (if requesting a photo to be include	d on the memorial).				
☐ Written approval from Commonwealth V	Var Graves Commission (if recognised war gra	ve).				
Fees and Charges						
Issue the invoice to: Applicant	lolder of burial rights	plete details below)				
Name:						
Address:						
Email:						
For a full list of fees and charges please re	fer to Council's <u>Fees and Charges Schedu</u>	<u>le</u> .				
Payment Information						
In person You can pay at Council's Custo Morgan; 1 Ranger Street, Gracemere or at	the Memorial Gardens, 21 Hartington Stre	et, North Rockhampton.				
By phone Contact Customer Service on 4	• •					
By post Make your cheques/money order Gardens, PO Box 1860, Rockhampton, Qu		cii and send to Rockhampton Memorial				

Cemetery Memorial Guide

Frequently Asked Questions

Who can order a plaque or memorial?

Anyone can order a plaque or memorial providing they have completed the Plaque/Memorial Request Form and have the written and signed permission from the holder of burial rights. An application using the Memorial Installation Permit Application Form (including payment of the fee) may also be required for graves/sites in the Monumental Cemeteries.

What extra features can I add to my plaque/memorial?

There are a variety of extra features available to personalise your plaque/memorial.

- Photos Many people choose to add a photograph of their loved one to the plaque/memorial.
 In order to do this, we require an original photo or a very clear copy which we scan and return to you. Alternatively, we will also accept a photo via email or USB stick providing the photo has been scanned as a .JPEG file. Backgrounds, etc can be altered or changed if required.
- **Emblems** There are over 100 different emblems to choose from covering a wide range of subjects. Each emblem is a gold outline of the subject, which can be filled in with colour. For example, a gold rose emblem can be filled with red to make it a red rose with a gold outline. Emblems can also be sized to suit the size of the plaque and the space available.
- **Borders** All plaques are made with a standard gold border, however this can be changed for one of over 20 other designs.

What happens after I have completed my Plaque/Memorial Request Form?

Once we have received your request, we will organise a proof of your plaque to be made. This will be forwarded to you for checking. Once any changes to the proof have been made and you are happy with the final proof, you will need to sign and date the proof and forward it to us for processing.

When do I pay for my plaque or memorial?

A quote for all memorialisation fees will be forwarded to you along with the plaque proof once it arrives. This will be converted to an invoice upon receipt of your signed proof.

In all circumstances, full payment must be made before any work will commence on your order.

How should I pay for my plaque/memorial?

Payment can be made at any Customer Service Centre, by mail or by telephone.

How long will it take for my plaque/memorial to be made?

Once we have received your signed, dated and approved proof and full payment has been made, your plaque will take approximately 4 – 6 weeks to arrive.

What happens once my plaque/memorial has arrived?

We will contact you once your plaque/memorial has arrived. We will then endeavour to place it as soon as is practical. This is usually done within a few days of us receiving your plaque/memorial, but we ask that you allow a week. We will also contact you once your plaque/memorial has been placed.



Can I install my own plaque/memorial?

All plaques and memorials should be placed by a qualified monumental mason with appropriate insurance or by Council.

A member of the public may place a beam or grave cover on a grave. If you wish to do this, please contact Council and we can outline the requirements.

When can I install a memorial on a grave?

- Monumental cemeteries Grave covers/surrounds or beams may be installed on the grave 12 months after the burial to allow Council to manage ground subsidence.
- Lawn cemeteries Markers and plaques may be installed on the beam at any time after the burial.

Can I place artificial flowers, vases, trinkets etc on a memorial?

- Memorial gardens Fresh or dried flowers can be placed on memorials including the gardens.
- Lawn and monumental cemeteries Fresh, dried or limited artificial flowers are welcome tributes. These are to be placed on the beam only (in Lawns cemeteries) and must not encroach on another memorial.

Are there any items that I can't place on a memorial?

For safety reasons, the following are **not permitted in any cemetery:**

- Glass, china, ceramic or other breakable ornaments or receptacles
- Wind chimes, windmill ornaments, solar or battery powered lights or ornaments
- Stuffed toys
- Balloons
- Any items that will rust
- Any broken and\or disintegrated items
- Any items with hooks, spikes or sharp edges
- Any items spiked into the ground
- Pot plants
- Any item placed or hung on trees, shrubs or plants
- Any item placed or planted on the lawn areas and pathways

Any memorialisation found not conforming to these guidelines will be removed.

If you are unsure about the above non-conforming items, please contact Council.



Fees and Charges 2024/2025

	COSC	Σğ	N R	Sc Rc	Σ	Ð	Be
Plaques							
Standard single bronze plaque							
150mm x 130mm – includes seven lines of text	\$237.00	✓	✓	✓	✓	✓	✓
Each extra line	\$37.00	✓	✓	✓	✓	✓	✓
Standard large bronze plaque**							
380mm x 220mm – includes six lines of text	\$375.00	✓	✓	✓	✓	✓	✓
Each extra line	\$39.00	✓	✓	✓	✓	✓	✓
** I lead for the Jawa sections of Gracemere and Mount Morgan. Can be used an double askes plats at Memorial Gardens and ordered							

^{**}Used for the lawn sections of Gracemere and Mount Morgan. Can be used on double ashes plots at Memorial Gardens and ordered for use at any of the monumental cemetery sites.

All other plaques (including double niche plaques for Gracemere, Mount Morgan and any monumental cemetery plaques) will be quoted for when processing the request. In most cases the standard prices shown above will apply.

Standard ceramic oval photos – 50mm x \$221.00 Standard plana ceramic oval photos – 55mm x 75mm \$312.00

Other sizes are available and will be quoted for when processing the request.

Other Plaque Features

Other Flaque Features							
Emblems							
Example: Crosses, flowers, sporting themes, animals, etc, gold outline or painted	\$75.00	✓	✓	√	√	✓	✓
Perpetual bronze flowers	\$143.00	✓	✓	✓	✓	✓	✓
Borders (a range of decorative borders can be chosen instead of the standard solid gold border)							
Small plaques	\$39.00	✓	✓	✓	✓	✓	✓
Large plaques	\$60.00	✓	✓	✓	✓	✓	✓
Vases (a vase can be attached to a plaque for ashes wall)							
Small bronze vase	\$102.00	✓			✓	✓	
Chrome vase niche wall	\$19.00	✓			✓	✓	
Bronze flower vase single stem	\$67.00	✓			✓	✓	
Standard plastic flower vase (installed by Council) (Extra)	\$23.00	√				✓	
Large plastic flower vases (installed by Council) (Extra)	\$36.00	~				✓	
Plaque Background Colours							
A choice from 12 colours	No extra charge	✓	~	✓	✓	✓	✓



Bajool Fees and Charges 2024/2025 Cost **Markers** Single concrete markers (to suit standard single \$47.00 plaque size) Double concrete markers (to suit standard large \$80.00 plaque size or two singles) Single granite markers (to suit standard single \$339.00 plaque size) Double granite markers (to suit standard large \$551.00 plaque size or two singles) \$1,115.00 Family granite markers (to suit family ashes plot) **All Other Memorial Costs** Contact your local Standard single concrete beam Monumental Mason Contact your local ✓ Standard single concrete full grave cover Monumental Mason Permit fee for erecting a monument, enclose \$150.00 grave etc in Monumental Cemeteries Attach a plaque from another supplier \$76.00 Single memorial garden plot \$320.00 ✓ Double memorial garden plot \$573.00 ✓ Family memorial garden plot \$650.00 Memorial block - Olive and Citron Groves \$944.00 ✓ Memorial block - Babies \$441.00 Memorial walls \$375.00 \$3,209.00 Sponsor chair **Ashes** Ashes interment \$327.00 Scattering of ashes Nil **Mount Morgan Granite Columbarium only** Columbarium wall (granite) – purchase of \$927.00 single niche (price includes ashes interment and bronze plaque) Columbarium wall (granite) – purchase of double niche (price includes ashes interment and \$1,275.00 bronze plaque)



Plaque Features

Figure 1 Optional Border Designs




Figure 3 Standard Small Plaque, Standard Border, Burgundy Background, Ceramic Photo, Rose Emblem Painted White



Figure 2 Plaque Background Colours

Figure 4 Standard Large Plaque, Standard Border, Two Rose Emblems Painted Red, Two Cross Emblems, One Extra Line




Figure 5 Gold Emblem Samples (can be painted)

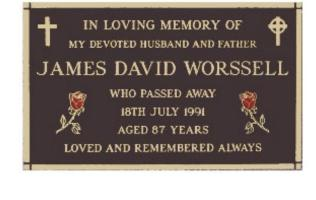


Figure 3 Bronze Perpetual Flower Samples



